

#### STREET VIEW



# Arborway Yard Parcel

Transferred to City upon completion of new bus facility; RFP in 2 to 5 years. FOCUS: Commercial Core – Office / Retail / Residential <u>SITE AREA</u>: 277,323 sf <u>TOTAL BUILDING AREA</u> : 394,940 sf <u>Retail / Commercial</u>: 148,540 sf <u>Residential Area / Units</u>: 246,400 sf / 224 <u>BUILDING HEIGHTS:</u> 3-5 stories <u>PARKING SPACES</u>: 280 spaces

#### WASHINGTON ST. VIEWING NORTH



#### WASHINGTON ST. VIEWING SOUTH



# SITE PLAN





#### SECTION



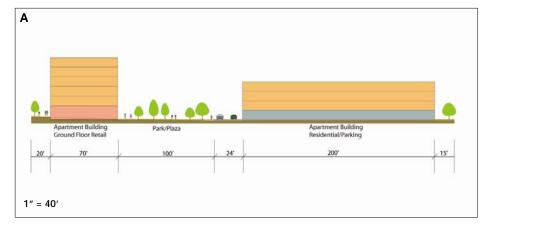




#### SITE PLAN



#### SECTION



#### IMAGES



# Private Parking Lot (Fitzgerald)

Available Immediately and Open Ended, Private Ownership.

<u>FOCUS</u>: Commercial Core – Retail / Residential

<u>SITE AREA</u>: 100,477 sf <u>TOTAL BUILDING AREA</u>: 233,522 sf

Retail / Commercial: 36,590 sf

Residential Area / Units: 196,932 sf / 179

**BUILDING HEIGHTS:** 4-6 stories

PARKING SPACES: 160 spaces






#### HYDE PARK AVE - FITZGERALD



#### VIEW DOWN SOUTH ST.





#### STREET VIEW OF FOREST HILLS STATION



# **MBTA Station Parking Lot**

Not currently available, reuse depends on feasibility (no cost to T or commuters, keep parking). Timeline is open-ended.

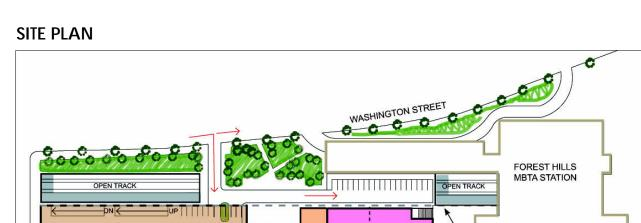
<u>FOCUS</u>: Commercial Core – Parking / Residential / Local Retail <u>SITE AREA</u>: 137,662 sf <u>TOTAL BUILDING AREA</u>: 117,510 sf <u>Retail / Commercial</u>: 65,960 sf <u>Residential Area / Units</u>: 51,550 sf / 47 <u>BUILDING HEIGHTS</u>: 3-6 stories <u>PARKING SPACES</u>: 418 spaces

#### HYDE PARK AVE. VIEWING SOUTH



#### HYDE PARK AVE. VIEWING NORTH



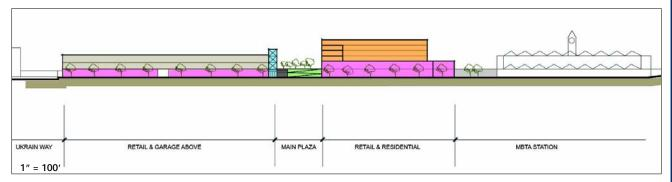








#### **ELEVATION**







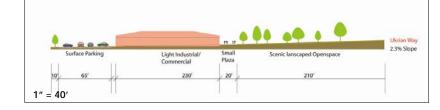
#### IMAGE EXAMPLE



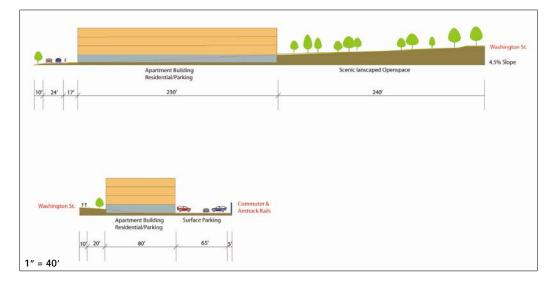
SITE PLAN



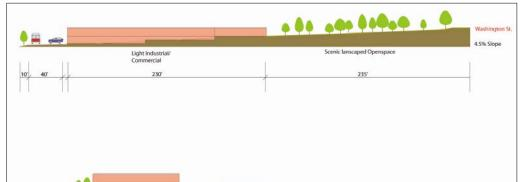
#### PARCEL V SECTION




#### PARCEL W, OPTION A SECTION



## PARCEL W, OPTION B SECTION



#### WASHINGTON ST. VIEW SOUTH - PARCEL W ON RIGHT



#### WASHINGTON ST. VIEW NORTH – PARCEL W ON TOP





## MBTA PARCEL V

Available Immediately, MBTA to issue RFP in Fall 2007.

<u>FOCUS</u>: Local Service / Local Convenience / Open Space

SITE AREA: 22,975 sf

TOTAL BUILDING AREA : 4,000 sf

Retail / Commercial: 4,000 sf

Residential Area / Units: 0 sf / 0

BUILDING HEIGHTS: 1 story

PARKING SPACES: 9 spaces

## MBTA PARCEL W OPTION A

Available Immediately, MBTA to issue RFP in Fall 2007.

<u>FOCUS</u>: Residential <u>SITE AREA</u>: 58,541 sf <u>TOTAL BUILDING AREA</u>: 65,748 sf <u>Retail / Commercial</u>: 0 sf <u>Residential Area / Units</u>: 65,748 sf / 60 <u>BUILDING HEIGHTS</u>: 3-4 stories <u>PARKING SPACES</u>: 36 spaces

## MBTA PARCEL W OPTION B

Available Immediately, MBTA to issue RFP in Fall 2007.

<u>FOCUS</u>: Local Retail / Commercial Business <u>SITE AREA</u>: 58,541 sf <u>TOTAL BUILDING AREA</u>: 25,126 sf <u>Retail / Commercial</u>: 25,126 sf <u>Residential Area / Units</u>: 0 sf / 0 <u>BUILDING HEIGHTS:</u> 1-2 stories <u>PARKING SPACES</u>: 50 spaces .\_\_ \_. . . .

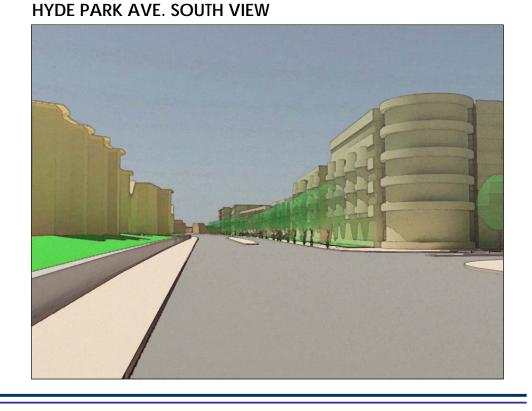


# Parcel U

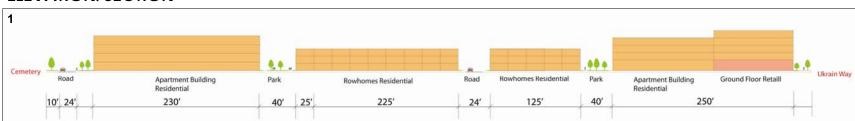
Available Immediately, MBTA to issue RFP in Fall 2007. FOCUS: Residential / Local Convenience <u>SITE AREA</u>: 122,799 sf <u>TOTAL BUILDING AREA</u>: 243,043 sf <u>Retail / Commercial</u>: 10,356 sf <u>Residential Area / Units</u>: 232,687 sf / 212 <u>BUILDING HEIGHTS:</u> 3-5 stories <u>PARKING SPACES</u>: 144 spaces

HYDE PARK AVE. - PARCEL U





#### **ELEVATION/SECTION**





#### IMAGES





